


Certainty at The Speed of Light





EMERGENCY

EXITBOX-R-B

The POWER-LITE® LED Emergency Exit Sign has has been developed using long life LED chips and premium Lithium batteries. It's sleek design provides a premium exit sign solution. Versatile design to allow for ceiling/wall mount or recessed installation.









APPLICATIONS Commercial Retail | Industrial Multi-residential





1800 909 306



nedlandsgroup.com.au

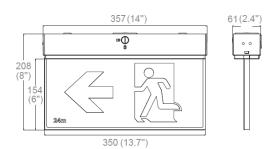


sales@nedlandsgroup.com.au



Certainty at The Speed of Light

(mm) **DIMENSIONS** 344 x 157 Decal Size



Emergency Light LED Chip SMD 2835 Source Life 50,000hrs

Protection Class Class II **Emergency Duration** 120 mins

Viewing Distance 24m **Emergency Output Power** 1W Max

CRI >80 **Emergency Mode** Maintained Decals

3: left arrow, right **Emergency Classification** arrow, no arrow C0:D1.25, C90:D2

Battery Type Connection 3.2V 600mAh Standard AU terminal LiFePO4 PA12

> Material PC

> > Carton Qty

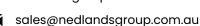
PRODUCT	CODE
LED EXIT SIGN EMERGENCY	EXITBOX-R-B
ACCESSORIES	CODE
RECESSED KIT Carton Qty	EXITBOX-RK-B



















AC220-240V 50/60Hz





IP20