



## LED SLIMLINE

**FLOOD LIGHT** 

LED-SFL300W

The POWER-LITE™ LED Flood Light provides many benefits in addition to the substantial costs savings achieved through our LED technology.







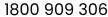




APPLICATIONS
Commercial
Industrial









nedlandsgroup.com.au



sales@nedlandsgroup.com.au

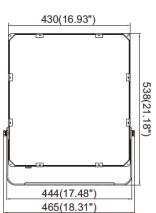


Certainty at The Speed of Light

**DIMENSIONS** 

(mm)





LED Chip

Philips

Efficacy 123lm/W

Life Expectancy

50,000 hrs L-70 Sosen Driver

Non-dimmable

Working Temp

-30°C to +50°C

Net Weight

**LED Driver** 

8.2kg

**CRI** >70

Connection
1.5m Power Cable

**Power Factor** 

>0.98

Material

Aluminium ADC12

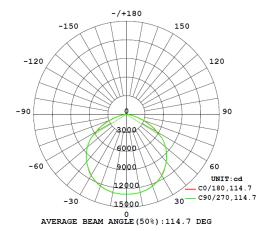
Replaces

600W

Carton Qty

1

**PHOTOMETRICS** 



PRODUCT CODE

LED SLIMLINE FLOOD LIGHT

LED-SFL300W



IP66



IK08



120° Beam Angle

AC100-277V

Colour





1800 909 306



nedlandsgroup.com.au



sales@nedlandsgroup.com.au